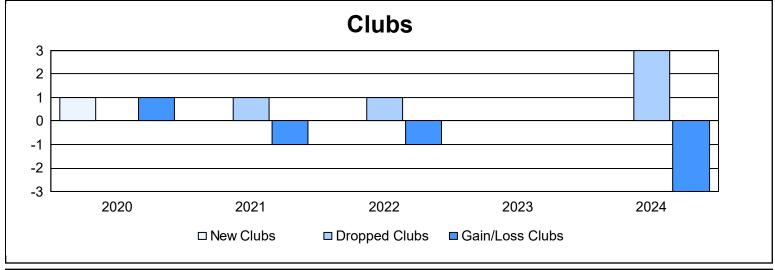
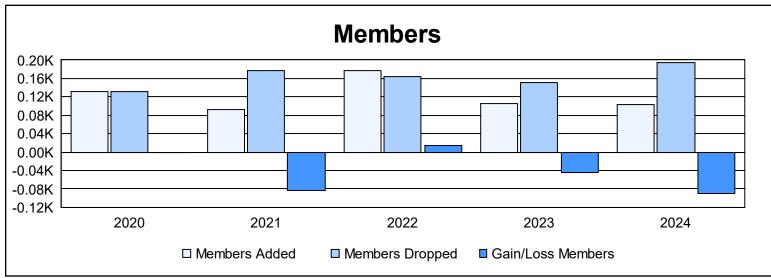
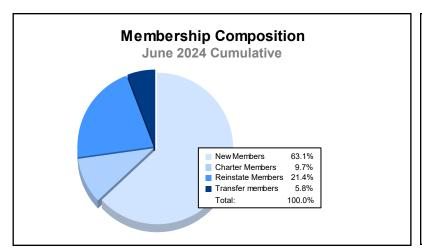
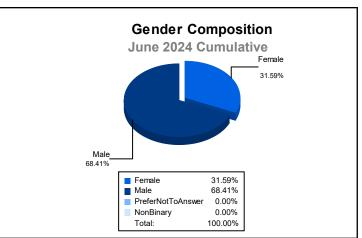
District 11 D1 As of June 2024 Cumulative

Year	New Clubs	Dropped Clubs	Gain/ Loss Clubs	New Members	Charter Members	Reinstate Members	Transfer Members	Total Member Added	Total Members Dropped	Gain/ Loss Members
2019-2020	1	0	1	74	48	6	3	131	132	-1
2020-2021	0	1	-1	84	2	4	3	93	177	-84
2021-2022	0	1	-1	145	1	10	22	178	164	14
2022-2023	0	0	0	83	1	11	11	106	150	-44
2023-2024	0	3	-3	65	10	22	6	103	194	-91
Average	0	1	-1	90	12	11	9	122	163	-41









MBR0065 Page 2 of 2 8/14/2024 5:23:28PM